▲ HYUNDAI CONSTRUCTION EQUIPMENT

Head Office(Sales Office)

3F. Rundang First Tower, 55 Rundang-ro, Rundang-gu, Seongnam-si, Gyeonggi-do, 13591, Korea

PLEASE CONTACT

www.hyundai-ce.com 2022. JAN



MOVING YOU FURTHER



HX520A L

WHAT'S NEWEST AND BEST

THE BEST PRODUCTIVITY AND FUEL EFFICIENCY

- EU STAGE V Engine NEW
- Eco Report NEW
- Lifting Mode **NEW**
- IPC (Intelligent Power Control) Upgrade
- Fuel Rate Information
- Eco Gauge
- Automatic Engine Shutdown

NEW EXTERIOR DESIGN FOR ROBUSTNESS AND SAFETY

- Side Protector Option
- ROPS/FOG Cabin Option
- Removal CWT Option
- Reinforced Durability of Upper and Lower Structure and Attachments
- Durable Cooling Module
- Reinforced Pin, Bush and Polymer Shim
- Wear Resistant Cover Plate

EASY CONTROL AND COMFORTABLE OPERATION

- Visibility and Handle Improvement NEW
- Key On Init Work Mode NEW
- One Pedal Travel Straight Option
- Proportional Auxiliary Hydraulic System Option
- Fine(Cushion/Free) Swing Contol Option
- Integrated Audio System
- Intelligent & Wide Cluster
- Jog Dial Module
- OME (Owner Menu Editing)





ENVIRONMENTALLY FRIENDLY FUEL EFFICIENCY

Eco Report NEW

It reports the excavator's inefficient operation status and help improving operator's working habit.

ECO Report



Fuel Rate Information

Fuel information is displayed as average rate and latest fuel consumed for guiding to economy operating.



Eco Gauge


Gauge level changes in accordance with engine working load and color indicates fuel saving-operation status.



Automatic Engine Shutdown

Adjustable 'Automatic Engine Shutdown' significantly reduces idle time. overall operating hours and fuel consumption.





EU STAGE V Engine NEW

'Cummins X12' engine meeting Euro Stage V emission regulations is designed for maximum productivity and fuel efficiency.



IPC (Intelligent Power Control) Upgrade

HX A Series adopts the upgraded IPC system. It is able to optimize pump flow rate and power at the various working condition through the individual pump control. Furthermore, optimized design of MCV and pipe line minimizes energy loss such as conflux and throttle loss.



Lifting Mode

This work mode improves fine operability and lift capability through RPM reduction, power boost activation and pump flow control.



We make the best performance in rough working conditions without any unsureness with trustworthy HX520A L.



HX A Series is equipment with eco-friendly,

high-performance engines that meet the EU Stage V emission requirement. Become a true leader on the ground with HX A Series.



Reinforced Durability of Upper and Lower Structure and

The upper and lower structure and attachments of HX A Series have higher durability than demanded on the site, as proven through numerous tests including road tests and virtual simulation. The wear resistance of the bucket has been improved by use of new material.



Durable Cooling Module

HX A Series has a durable cooling module that passed stringent tests, demonstrating the highest productivity in tough working environments.



Side Protector Option

Protect sides frame during operation in narrow area.







Intelligent & Wide Cluster

The 8" capacitive-type display(like smartphone display) of HX A Series is delivering excellent legibility. The centralized switches on the display allow convenience of checking the urea level and temperature outside the cabin.

One Pedal Travel Straight Option

One Pedal straight Travel is available for customers' convenience when long distance traveling or combination of attachment work with traveling is necessary.



Proportional Auxiliary Hydraulic System Option

Proportional control switch with better speed control helps operators to enlarge the operation convenience whenever they do time-consuming work.

Jog Dial Module

The integrated jog dial module applies to the accelerator, remote air conditioner controller and operation of the cluster, allowing convenient operation. In the event of failure of the jog dial module, the emergency mode is activated on the cluster to ensure fail-safe function.



Visibility and Handle Improvement NEW

Visibility through cabin door is improved and handle design on the cabin door is also improved and offers better convenient while operator get on and off the cabin.



Key On Init Work Mode NEW

Operator can maintain previously set about attachment mode when starting.



Fine Swing Control Option

This option enables smooth movement at the start and stop of swing operation(Cushion Swing). In addition, it reduces the shaking of the weight when lifting operation(Free Swing).

Integrated Audio System

The radio player with a USB-based MP3 player, an integrated Bluetooth hands-free feature, and a built-in microphone allow for phone calls while at work and in transit. The radio player is conveniently located on the right side of the operator to allow for improved access.



OME(Owner Menu Editing)

The Owner of machine can restrict operators access the set of functions. In the menu, Owner can set the list of the function to lock or unlock it. It is necessary to input the password to access the set of function.





HX520A L with advanced technology ensures our safety on a construction site.

HX A Series excavators are products of HCE's spirit of initiative, creativity, and strong drive. HCE engineers, who are the best in the industry, have worked tirelessly to offer a zero-defect product. The new HX A Series reflects customers' needs in the field gleaned by thorough monitoring.

Auto Safety Lock NEW

It prevents unintended operation. If operator unlock safety lever when RCV lever is pressed, excavator is not controlled by RCV lever.











RCV lever and prevent unintende

AAVM(Advanced Around View Monitoring) Camera System Option

HX A Series has a state-of-the-art AAVM video camera system to secure field of vision for operators in all directions, thereby preventing accidents. Operators can easily check the workplace in the front and rear and to the right and left.

- **AAVM**(Advanced Around View Monitoring): Secure field of vision in all directions by nine views including 3D bird's eye view and 2D/4CH view.
- **IMOD**(Intelligent Moving Object Detection): **Inform when pedestrians or dangerous** objects are moving around the machine waiting for work.





Electronic Swing Parking System

An electronic valve and control system is applied to improve safety and utilization. The opening and closing time of the swing brake valve is controlled according to the sensing and control system.

Seatbelt Warning Alarm

If the seatbelt is not buckled when the ignition key is turned, an alarm is triggered in intervals along with a continuous visual alert. This emphasises our priority for operator safety.

Cabin Suspension Mount

With a low-vibration design by the coil spring and damper inside the mount, the cab suspension mount of HX A Series reduces noise inside the cabin and improves durability, providing a comfortable operation space that lessens operators' fatigue.





HIMXTE

Option

IT'S CONVENIENT, EASY AND VALUABLE

Hi MATE Hyundai's newly developed remote management system, utilizes GPS-satellite technology to provide customers with the highest level of service and product support available. Hi MATE enables users to remotely evaluate machine performance, access diagnostic information, and verify machine locations at the touch of a button.

WHAT IS BENEFITS



Increase Productivity

It helps you operate machines in efficient. You can check the difference between total engine hours and actual working hours. See how productive your machines are and plan any required cost saving solutions. Hi MATE offers working information such as working / idling hours, fuel consumption and rate.



Convenient and Easy Monitoring

There is nothing much to do to monitor your machines. Just log on to the Hi MATE website or mobile application. Hi MATE allows you to watch your machines whenever and wherever you are.



Security

Protect your machines from theft or unauthorized usage with Hi MATE. If the machine moves out of the Geofence boundary, you will get alerts.

ECD(Engine Connected Diagnostics) NEW

ECD will support the after sales technicians and dealers with a diagnostics report (via e-mail, mobile, app or Hi MATE) on the engine performance. This will help after sales technicians arrive on site with the necessary tools and parts to troubles in one visit

ECD is an integrated remote diagnostics service between Cummins cloud and Hi MATE cloud.



Mobile Fleet App. **NEW**

The new Mobile App is optimized to fleet management. It provides productivity, health insights based on telematics technology and enables fleet owner just focus on most wanted equipment in view of economical usage, utilization, fault codes and maintenance.





'Hi MATE Fleet Manager' App

SPECIFICATIONS

ENGINE	
Maker / Model	CUMMINS / X12
Туре	6 cylinder, water cooled, 4-cycle, turbocharged charge air cooled, direct injection, electronic controlled diesel engine.
Gross Power	298 kW (400 hp) at 2,100 rpm
Net Power	295 kW (395 hp) at 2,100 rpm
Max. Power	300 kW (402 hp) at 1,800 rpm
Peak Torque	1,898 N·m (1,400 lb•ft) at 1,400 rpm
Displacement	11.8 ℓ (720 cu in)
Operating Altitude (w/o derate)	2,000 m (6,562 ft)

MAIN PUMP	
Туре	Variable displacement axis piston pumps
2 × 394 lpm (104.0 US gpm / 86.7 UK gpm) 1 × 23.9 lpm (6.3 US gpm / 5.3 UK gpm)	
Sub-Pump For Pilot Circuit	Gear pump

HYDRAULIC MOTORS	
Travel	Two speed axial pistons motor with brake valve and parking brake
Swing	Axial piston motor with automatic brake

RELIEF VALVE SETTING		
Implement Circuits	330 kgf/cm ² (4,694 psi)	
Travel	360 kgf/cm ² (5,120 psi)	
Power Boost (boom, arm, bucket)	360 kgf/cm² (5,120 psi)	
Swing Circuit	285 kgf/cm ² (4,053 psi)	
Pilot Circuit	40 kgf/cm ² (569 psi)	
Service Valve	Installed	

HYDRAULIC CYLINDERS			
No. of Cylinder Bore X Stroke	Boom 2-Ø170 × 1,580 mm		
	Arm 1- \emptyset 190 × 1,850 mm		
	Bucket 1-Ø170 × 1,360 mm		
	$1-\emptyset160 \times 1,360 \mathrm{mm}$		
	9,000mm (29' 6") Boom & 6,000mm (19' 8") Arm Only		

DRIVES & BRAKES	
Drive Method	Fully hydrostatic type
Drive Motor	Axial piston motor, in-shoe design
Reduction System	Planetary reduction gear
Max. Drawbar Pull	39,674 kgf (87,466 lbf)
Max. Travel Speed (High / Low)	3.3 km/hr (2.1 mph) / 5.3 km/hr (3.3 mph)
Gradeability	35° (70%)
Parking Brake	Multi wet disc

CONTROL

Pilot pressure operated joysticks and pedals with detachable lever provide almost effortless and fatigueless operation.

Pilot Control	Two joysticks with one safety lever (LH): Swing and arm, (RH): Boom and bucket (ISO)
Traveling and Steering	Two levers with pedals
Engine Throttle	Electric, dial type

SWING SYSTEM	
Swing Motor	Axial piston motor
Swing Reduction	Planetary gear reduction
Swing Bearing Lubrication	Grease-bathed
Swing Brake	Multi wet disc
Swing Speed	9.0 rpm

SERVICE REFILL CAPACITIES			
	liter	US gal	UK gal
Fuel tank	600	158.4	131.9
Engine coolant	43	11.3	9.4
Engine oil	34	9.0	7.5
Swing device	7	1.8	1.5
Final drive (each)	13	3.4	2.9
Hydraulic system (including tank)	499	131.7	109.7
Hydraulic tank	275	72.6	60.4
DEF/AdBlue®	70	18.4	15.3

UNDERCARRIAGE

The X-leg type center frame is integrally welded with reinforced box-section track frames. The undercarriage includes lubricated rollers, idlers, track adjusters with shock absorbing springs and sprockets, and a track chain with double or triple grouser shoes.

	· -
Center frame	X - leg type
Track frame	Pentagonal box type
No. of shoes on each side	53 EA
No. of carrier roller on each side	3 EA
No. of track roller on each side	9 EA
No. of rail guard on each side	2 EA

OPERATING WEIGHT (APPROXIMATE)

Operating weight, including 7,060mm (23' 2") boom, 3,380mm (11' 1") arm, SAE heaped $2.2m^3$ ($2.88~yd^3$) bucket, lubricant, coolant, full fuel tank, full hydraulic tank, and all standard equipments.

OPERATING WEIGHT				
Shoes		Operating weight	Ground pressure	
Туре	Width mm (in)	kg (lb)	kgf/cm² (psi)	
	600 (24")	52,048 (114,744)	0.905 (12.870)	
Triple	700 (28")	52,568 (115,891)	0.783 (11.140)	
grouser	800 (32")	53,098 (117,059)	0.692 (9.840)	
	900 (36")	53,606 (118,179)	0.621 (8.830)	
Double	600 (24")	52,080 (114,815)	0.905 (12.870)	
grouser	700 (28")	52,610 (115,983)	0.784 (11.150)	

AIR CONDITIONING SYSTEM

The air condition system for the machine contains the fluorinated green-house gas with global warming potential of R134a.

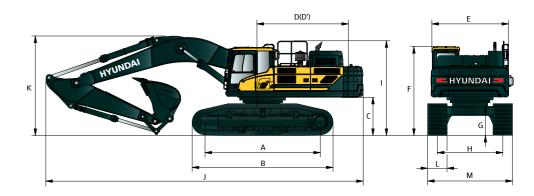
(Global Warming Potential: 1430)

The system hold 0.8kg refrigerant consisting of a CO₂ equivalent 1.14kg metric tonne. For more information, Please refer to the manual.

DIMENSIONS & WORKING RANGE

HX520A L DIMENSIONS

6.55 m (21' 6"), 7.06 m (23' 2"), 9.0 m (29' 6") BOOM and 2,55 (8' 4"), 2.9 m (9' 6"), 3.38 m (11' 1"), 4.0 m (13' 1"), 6.0 m (19' 8") ARM



1 lm:4 · mana /f4 :

9,000

7,060

Α	Tumbler Distance	4,470 (14' 8")
В	Overall Length of Crawler	5,490 (18' 0")
*C	Ground Clearance of Counter Weight	1,445 (4' 9")
D	Tail Swing Radius	3,800 (12' 6")
D'	Rear-End Length	3,745 (12' 3")
E	Overall Width of Upper Structure	2,980 (9' 9")
*F	Overall Height of Cab	3,365 (11' 0")
G	Min. Ground Clearance	770 (2' 6")
	Extended	2,940 (9' 8")
Н	Track gauge Retracted	2,380 (7' 10")
*	Overall Height Guardrail	3,595 (11' 10")

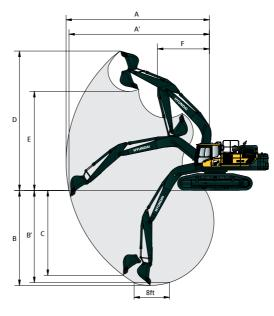
	Boom Eength		(21'	5")			(23	' 2")		(29' 6")
	Arm Length	2,550 (8' 4")	2,90 (9' 6	-	3,380 (11' 1")	2,550 (8' 4")	2,900 (9' 6")	3,380 (11' 1")	4,000 (13' 1")	6,000 (19' 8")
J	Overall Length	11,680 (38' 4")		-	11,650 (38' 3")	12,200 (40' 0")	12,210 (40' 1")	12,160 (39' 11")	12,150 (39' 10")	14,080 (46' 2")
*K	Overall Height of Boom	3,920 (12' 10"	3,97) (13' (-	3,900 12' 10")	3,830 (12' 7")	3,890 (12' 9")	3,850 (12' 8")	3,980 (13' 1")	3,970 (13' 0")
L	Track Shoe Widt	h	600 (2	4")	7	00 (28")	80	00 (32")	900	(35")

6,550

_	II ack 3III	oe widti	000 (24)	700 (20)	000 (32)	300 (33)
N.4	Overall	Extended	3,540 (11' 7")	3,640 (11' 11")	3,740 (12' 3")	3,840 (12' 7")
M	gauge	Retracted	2,980 (9' 9")	3,080 (10' 1")	3,180 (10' 5")	3,280 (10' 9")

HX520A L WORKING RANGE

Unit∶mm (ft·in)



								OTTIC .	111111 (111-111)
	Boom length		6,550 (21' 6"))60 ' 2")		9,000 (29' 6")
	Arm length	2,550 (8' 4")	2,900 (9' 6")	3,380 (11' 1")	2,550 (8' 4")	2,900 (9' 6")	3,380 (11' 1")	4,000 (13' 1")	6,000 (19' 8")
Α	Max. digging reach	10,870 (35' 8")	11,130 (36' 6")	11,520 (37' 10")	11,410 (37' 5")	11,670 (38' 3")	12,060 (39' 7")	12,610 (41' 4")	16,110 (52' 10")
A'	Max. digging reach on ground	10,610 (34' 10")	10,890 (35' 9")	11,280 (37' 0")	11,170 (36' 8")	11,440 (37' 6")	11,840 (38' 10")	12,400 (40' 8")	15,940 (52' 4")
В	Max. digging depth	6,380 (20' 11")	6,730 (22' 1")	7,210 (23' 8")	6,820 (22' 5")	7,170 (23' 6")	7,650 (25' 1")	8,270 (27' 2")	11,550 (37' 11")
B'	Max. digging depth (8' level)	6,210 (20' 4")	6,570 (21' 7")	7,070 (23' 2")	6,650 (21' 10")	7,010 (23' 0")	7,510 (24' 8")	8,140 (26' 8")	11,450 (37' 7")
С	Max. vertical wall digging depth	4,760 (15' 7")	4,400 (17' 9")	4,990 (16' 4")	5,200 (17' 1")	5,630 (18' 6")	5,410 (17' 9")	6,090 (20' 0")	8,570 (28' 2")
D	Max. digging height	10,760 (35' 4")	10,730 (35' 2")	10,740 (35' 3")	11,150 (36' 7")	11,170 (36' 8")	11,140 (36' 7")	11,410 (37' 5")	13,180 (43' 3")
E	Max. dumping height	7,290 (23' 11")	7,220 (23' 8")	7,400 (24' 3")	7,680 (25' 2")	7,710 (25' 4")	7,790 (25' 7")	8,000 (26' 3")	9,880 (32' 5")
F	Min. swing radius	4,440 (14' 7")	4,390 (14' 7")	4,490 (14' 9")	4,820 (15' 10")	4,880 (16' 0")	4,870 (16' 0")	4,630 (15' 2")	5,630 (18' 6")

^{*} This figure includes the size of grousers.

LIFTING CAPACITY

Rating over-front Rating over-side or 360 degree

HX520A L MONO BOOM

6.55 m (21' 6") boom, 2.55 m (8' 4") arm equipped with 600 mm (24") triple grouser shoe.

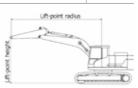
					Lift-poir	nt radius					At max. reach	l
Lift-po		3.0m	(9.8ft)	4.5m (1	14.8ft)	6.0m (19.7ft)	7.5m (24.6ft)	Capa	acity	Reach
heigh (m/ft		ŀ	45)	·	45)	·	45)	b	45)	·	45)	m (ft)
9.0m	kg									*13,740	*13,740	5.92
29.5ft	lb									*30,290	*30,290	(19.4)
7.5m	kg					*13,220	*13,220			*12,550	*12,550	7.29
24.6ft	lb					*29,150	*29,150			*27,670	*27,670	(23.9)
6.0m	kg					*14,060	*14,060	*12,430	12,010	*12,050	10,420	8.17
19.7ft	lb					*31,000	*31,000	*27,400	26,480	*26,570	22,970	(26.8)
4.5m	kg			*20,650	*20,650	*15,550	*15,550	*13,010	11,690	*11,820	9,280	8.70
14.8ft	lb			*45,530	*45,530	*34,280	*34,280	*28,680	25,770	*26,060	20,460	(28.5)
3.0m	kg					*17,050	15,550	*13,700	11,300	*11,730	8,720	8.94
9.8ft	lb					*37,590	34,280	*30,200	24,910	*25,860	19,220	(29.3)
1.5m	kg					*17,930	14,970	*14,130	10,980	*11,690	8,600	8.93
4.9ft	lb					*39,530	33,000	*31,150	24,210	*25,770	18,960	(29.3)
0.0m	kg			*21,780	*21,780	*17,810	14,690	*14,000	10,790	*11,610	8,900	8.66
0.0ft	lb			*48,020	*48,020	*39,260	32,390	*30,860	23,790	*25,600	19,620	(28.4)
-1.5m	kg	*16,090	*16,090	*21,090	*21,090	*16,590	14,660	*12,900	10,780	*11,370	9,770	8.10
-4.9ft	lb	*35,470	*35,470	*46,500	*46,500	*36,570	32,320	*28,440	23,770	*25,070	21,540	(26.6)
-3.0m	kg	*20,140	*20,140	*17,510	*17,510	*13,900	*13,900			*10,640	*10,640	7.18
-9.8ft	lb	*44,400	*44,400	*38,600	*38,600	*30,640	*30,640			*23,460	*23,460	(23.6)

6.55 m (21' 6") boom, 2.90 m (9' 6") arm equipped with 600 mm (24") triple grouser shoe.

						Lift-poir	nt radius					Α	t max. reac	:h
Lift-po heigh		3.0m ((9.8ft)	4.5m (14.8ft)	6.0m (19.7ft)	7.5m (24.6ft)	9.0m (2	29.5ft)	Capa	acity	Reach
(m/ft		ď	4		4	ď	4	ď	4	ď	4		45)	m (ft)
9.0m	kg											*11,720	*11,720	6.31
29.5ft	lb											*25,840	*25,840	(20.7)
7.5m	kg							*11,790	*11,790			*10,850	*10,850	7.61
24.6ft	lb							*25,990	*25,990			*23,920	*23,920	(25.0)
6.0m	kg					*13,430	*13,430	*11920	*11,920			*10,600	9,880	8.45
19.7ft	lb					*29,610	*29,610	*26,280	*26,280			*23,370	21,780	(27.7)
4.5m	kg			*19,570	*19,570	*14,950	*14,950	*12,570	11,690			*10,730	8,830	8.97
14.8ft	lb			*43,140	*43,140	*32,960	*32,960	*27,710	25,770			*23,660	19,470	(29.4)
3.0m	kg			*22,960	*22,960	*16,550	15,560	*13,340	11,270	*11,410	8,600	*11,190	8,300	9.21
9.8ft	lb			*50,620	*50,620	*36,490	34,300	*29,410	24,850	*25,150	18,960	*24,670	18,300	(30.2)
1.5m	kg			*19,880	*19,880	*17,610	14,910	*13,890	10,900	*11,490	8,420	*11,210	8,170	9.19
4.9ft	lb			*43,830	*43,830	*38,820	32,870	*30,620	24,030	*25,330	18,560	*24,710	18,010	(30.2)
0.0m	kg			*23,620	22,350	*17,730	14,550	*13,920	10,670			*11,210	8,420	8.93
0.0ft	lb			*52,070	49,270	*39,090	32,080	*30,690	23,520			*24,710	18,560	(29.3)
-1.5m	kg	*17,060	*17,060	*21,710	*21,710	*16,790	14,460	*13,120	10,610			*11,100	9,170	8.39
-4.9ft	lb	*37,610	*37,610	*47,860	*47,860	*37,020	31,880	*28,920	23,390			*24,470	20,220	(27.5)
-3.0m	kg	*22,460	*22,460	*18,470	*18,470	*14,520	*14,520	*10,680	*10,680			*10,650	*10,650	7.51
-9.8ft	lb	*49,520	*49,520	*40,720	*40,720	*32,010	*32,010	*23,550	*23,550			*23,480	*23,480	(24.6)
-4.5m	kg			*13,060	*13,060	*9,620	*9,620					*9,150	*9,150	6.15
-14.8ft	lb			*28,790	*28,790	*21,210	*21,210					*20,170	*20,170	(20.2)

- 1. Lifting capacity are based on ISO 10567.
- 2. Lifting capacity of the HX Series does not exceed 75% of tipping load with the machine on firm, level ground or 87% of full hydraulic capacity.

 3. The Lift-point is bucket pivot mounting pin on the arm(without bucket mass).
- 4. (*) indicates load limited by hydraulic capacity.



Rating over-front Rating over-side or 360 degree

HX520A L MONO BOOM

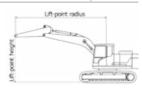
7.06 m (23' 2") boom, 2.55 m (8' 4") arm equipped with 600 mm (24") triple grouser shoe.

1 . 61						Lift-poin	t radius					A	t max. reac	h
Lift-po heigh		3.0m	(9.8ft)	4.5m (14.8ft)	6.0m (19.7ft)	7.5m (2	24.6ft)	9.0m (2	29.5ft)	Capa	city	Reach
(m/ft		b	4	b	45		45		4		45		4	m (ft)
9.0m	kg											*12,280	*12,280	6.71
29.5ft	lb											*27,070	*27,070	(22.0)
7.5m	kg							*11,560	*11,560			*11,450	11,020	7.94
24.6ft	lb							*25,490	*25,490			*25,240	24,290	(26.1)
6.0m	kg					*13,750	*13,750	*11,880	*11,880			*11,080	9,300	8.75
19.7ft	lb					*30,310	*30,310	*26,190	*26,190			*24,430	20,500	(28.7)
4.5m	kg					*15,380	*15,380	*12,620	11,550	*11,070	8,750	*10,910	8,370	9.25
14.8ft	lb					*33,910	*33,910	*27,820	25,460	*24,410	19,290	*24,050	18,450	(30.3)
3.0m	kg					*16,910	15,190	*13,390	11,120	*11,340	8,560	*10,840	7,920	9.48
9.8ft	lb					*37,280	33,490	*29,520	24,520	*25,000	18,870	*23,900	17,460	(31.1)
1.5m	kg					*17,700	14,640	*13,880	10,780	*11,470	8,380	*10,810	7,810	9.47
4.9ft	lb					*39,020	32,280	*30,600	23,770	*25,290	18,470	*23,830	17,220	(31.1)
0.0m	kg					*17,530	14,400	*13,850	10,580	*11,160	8,290	*10,760	8,050	9.21
0.0ft	lb					*38,650	31,750	*30,530	23,320	*24,600	18,280	*23,720	17,750	(30.2)
-1.5m	kg			*20,350	*20,350	*16,450	14,390	*13,080	10,550			*10,600	8,730	8.69
-4.9ft	lb			*44,860	*44,860	*36,270	31,720	*28,840	23,260			*23,370	19,250	(28.5)
-3.0m	kg	*18,970	*18,970	*17,470	*17,470	*14,320	*14,320	*11,040	10,730			*10,090	*10,090	7.84
-9.8ft	lb	*41,820	*41,820	*38,510	*38,510	*31,570	*31,570	*24,340	23,660			*22,240	*22,240	(25.7)
-4.5m	kg			*12,820	*12,820	*10,190	*10,190					*8,660	*8,660	6.55
-14.8ft	lb			*28,260	*28,260	*22,470	*22,470					*19,090	*19,090	(21.5)

7.06 m (23' 2") boom, 2.90 m (9' 6") arm equipped with 600 mm (24") triple grouser shoe.

						Lift-poir	nt radius					A	t max. reac	h
Lift-po heigh		3.0m	(9.8ft)	4.5m (14.8ft)	6.0m (19.7ft)	7.5m (2	24.6ft)	9.0m (2	29.5ft)	Capa	city	Reach
(m/ft			4		45)		4		45)		45)		4	m (ft)
9.0m	kg											*11,430	*11,430	7.08
29.5ft	lb											*25,200	*25,200	(23.2)
7.5m	kg							*10,990	*10,990			*10,780	10,370	8.26
24.6ft	lb							*24,230	*24,230			*23,770	22,860	(27.1)
6.0m	kg					*13,130	*13,130	*11,410	*11,410	*10,500	8,890	*10,480	8,820	9.04
19.7ft	lb					*28,950	*28,950	*25,150	*25,150	*23,150	19,600	*23,100	19,440	(29.7)
4.5m	kg			*20,070	*20,070	*14,790	*14,790	*12,200	11,540	*10,710	8,730	*10,370	7,970	9.52
14.8ft	lb			*44,250	*44,250	*32,610	*32,610	*26,900	25,440	*23,610	19,250	*22,860	17,570	(31.2)
3.0m	kg					*16,410	15,200	*13,040	11,080	*11,060	8,500	*10,340	7,530	9.74
9.8ft	lb					*36,180	33,510	*28,750	24,430	*24,380	18,740	*22,800	16,600	(32.0)
1.5m	kg					*17,390	14,560	*13,630	10,690	*11,290	8,290	*10,370	7,420	9.73
4.9ft	lb					*38,340	32,100	*30,050	23,570	*24,890	18,280	*22,860	16,360	(31.9)
0.0m	kg			*15,060	*15,060	*17,450	14,240	*13,740	10,450	*11,160	8,160	*10,380	7,610	9.48
0.0ft	lb			*33,200	*33,200	*38,470	31,390	*30,290	23,040	*24,600	17,990	*22,880	16,780	(31.1)
-1.5m	kg			*21,050	*21,050	*16,610	14,180	*13,170	10,380			*10,310	8,200	8.98
-4.9ft	lb			*46,410	*46,410	*36,620	31,260	*29030	22,880			*22,730	18,080	(29.5)
-3.0m	kg	*21,360	*21,360	*18,340	*18,340	*14,760	14,330	*11,550	10,510			*10,000	9,440	8.16
-9.8ft	lb	*47,090	*47,090	*40,430	*40,430	*32,540	31,590	*25,460	23,170			*22,050	20,810	(26.8)
-4.5m	kg			*14,070	*14,070	*11,280	*11,280					*9,020	*9,020	6.93
-14.8ft	lb			*31,020	*31,020	*24,870	*24,870					*19,890	*19,890	(22.7)

- 2. Lifting capacity of the HX Series does not exceed 75% of tipping load with the machine on firm, level ground or 87% of full hydraulic capacity.
- The Lift-point is bucket pivot mounting pin on the arm(without bucket mass).
 (*) indicates load limited by hydraulic capacity.



LIFTING CAPACITY

Rating over-front Rating over-side or 360 degree

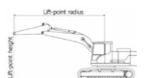
HX520	ALN	IONO ROC	JM											
7.06 m (23' 2"	boom, 3.3	88 m (11' 1") arm equi	pped with	600 mm (2	4") triple g	grouser sh	oe.					
						Lift-poin	nt radius					Α	t max. reac	h
Lift-po		3.0m ((9.8ft)	4.5m (14.8ft)	6.0m (19.7ft)	7.5m (24.6ft)	9.0m (2	29.5ft)	Capa	acity	Reach
heigh (m/ft			45)		45)	b	45)		45)		45)		45)	m (ft)
9.0m	kg							*10,020	*10,020			*9,400	*9,400	7.61
29.5ft	lb							*22,090	*22,090			*20,720	*20,720	(25.0)
7.5m	kg							*10,370	*10,370			*8,930	*8,930	8.71
24.6ft	lb							*22,860	*22,860			*19,690	*19,690	(28.6)
6.0m	kg							*10,900	*10,900	*10,010	9,030	*8,830	8,280	9.46
19.7ft	lb							*24,030	*24,030	*22,070	19,910	*19,470	18,250	(31.0)
4.5m	kg			*18,770	*18770	*14,140	*14,140	*11,770	11,690	*10,360	8,820	*8,980	7,530	9.92
14.8ft	lb			*41,380	*41380	*31,170	*31,170	*25,950	25,770	*22,840	19,440	*19,800	16,600	(32.5)
3.0m	kg					*15,920	15,450	*12,710	11,200	*10,820	8,560	*9,390	7,130	10.13
9.8ft	lb					*35,100	34,060	*28,020	24,690	*23,850	18,870	*20,700	15,720	(33.2)
1.5m	kg					*17,160	14,740	*13,450	10,780	*11,170	8,330	*9,890	7,020	10.12
4.9ft	lb					*37,830	32,500	*29,650	23,770	*24,630	18,360	*21,800	15,480	(33.2)
0.0m	kg			*17,510	*17,510	*17,540	14,330	*13,750	10,500	*11,230	8,160	*9,970	7,170	9.88
0.0ft	lb			*38,600	*38,600	*38,670	31,590	*30,310	23,150	*24,760	17,990	*21,980	15,810	(32.4)
-1.5m	kg	*12,800	*12,800	*22,130	22,020	*17,010	14,190	*13,420	10,370	*10,720	8,100	*10,000	7,660	9.40
-4.9ft	lb	*28,220	*28,220	*48,790	48,550	*37,500	31,280	*29,590	22,860	*23,630	17,860	*22,050	16,890	(30.8)
-3.0m	kg	*21,350	*21,350	*19,710	*19,710	*15,510	14,270	*12,210	10,420			*9,880	8,680	8.62
-9.8ft	lb	*47,070	*47,070	*43,450	*43,450	*34,190	31,460	*26,920	22,970			*21,780	19,140	(28.3)
-4.5m	kg	*19,320	*19,320	*15,920	*15,920	*12,650	*12,650					*9,320	*9,320	7.47
-14.8ft	lb	*42,590	*42,590	*35,100	*35,100	*27,890	*27,890					*20,550	*20,550	(24.5)

7.06 m (23' 2") boom, 3.38 m (11' 1") arm equipped with 800 mm (32") triple grouser shoe.

						Lift-poir	nt radius					A	t max. reac	h
Lift-po		3.0m	(9.8ft)	4.5m (14.8ft)	6.0m (19.7ft)	7.5m (24.6ft)	9.0m (29.5ft)	Capa	acity	Reach
heigh (m/ft			45)		45)		4		45)		45)		45)	m (ft)
9.0m	kg							*10,020	*10,020			*9,400	*9,400	7.61
29.5ft	lb							*22,090	*22,090			*20,720	*20,720	(25.0)
7.5m	kg							*10,370	*10,370			*8,930	*8,930	8.71
24.6ft	lb							*22,860	*22,860			*19,690	*19,690	(28.6)
6.0m	kg							*10,900	*10,900	*10,010	9,170	*8,830	8,420	9.46
19.7ft	lb							*24,030	*24,030	*22,070	20,220	*19,470	18,560	(31.0)
4.5m	kg			*18,770	*18,770	*14,140	*14,140	*11,770	*11,770	*10,360	8,970	*8,980	7,660	9.92
14.8ft	lb			*41,380	*41,380	*31,170	*31,170	*25,950	*25,950	*22,840	19,780	*19,800	16,890	(32.5)
3.0m	kg					*15,920	15,700	*12,710	11,390	*10,820	8,710	*9,390	7,260	10.13
9.8ft	lb					*35,100	34,610	*28,020	25,110	*23,850	19,200	*20,700	16,010	(33.2)
1.5m	kg					*17,160	14,990	*13,450	10,970	*11,170	8,470	*9,890	7,150	10.12
4.9ft	lb					*37,830	33,050	*29,650	24,180	*24,630	18,670	*21,800	15,760	(33.2)
0.0m	kg			*17,510	*17,510	*17,540	14,580	*13,750	10,680	*11,230	8,310	*9,970	7,310	9.88
0.0ft	lb			*38,600	*38,600	*38,670	32,140	*30,310	23,550	*24,760	18,320	*21,980	16,120	(32.4)
-1.5m	kg	*12,800	*12,800	*22,130	*22,130	*17,010	14,440	*13,420	10,560	*10,720	8,250	*10,000	7,810	9.40
-4.9ft	lb	*28,220	*28,220	*48,790	*48,790	*37,500	31,830	*29,590	23,280	*23,630	18,190	*22,050	17,220	(30.8)
-3.0m	kg	*21,350	*21,350	*19,710	*19,710	*15,510	14,520	*12,210	10,610			*9,880	8,840	8.62
-9.8ft	lb	*47,070	*47,070	*43,450	*43,450	*34,190	32,010	*26,920	23,390			*21,780	19,490	(28.3)
-4.5m	kg	*19,320	*19,320	*15,920	*15,920	*12,650	*12,650					*9,320	*9,320	7.47
-14.8ft	lb	*42,590	*42,590	*35,100	*35,100	*27,890	*27,890					*20,550	*20,550	(24.5)

- 2. Lifting capacity of the HX Series does not exceed 75% of tipping load with the machine on firm, level ground or 87% of full hydraulic capacity.
- 3. The Lift-point is bucket pivot mounting pin on the arm(without bucket mass).

 4. (*) indicates load limited by hydraulic capacity.



Rating over-front Rating over-side or 360 degree

HX520A L MONO BOOM

7.06 m (23' 2") boom, 4.00 m (13' 1") arm equipped with 600 mm (24") triple grouser shoe.

								Lift-poir	nt radius							At	max. rea	ach
Lift-po		1.5m	(4.9ft)	3.0m	(9.8ft)	4.5m (14.8ft)	6.0m (19.7ft)	7.5m (24.6ft)	9.0m (29.5ft)	10.5m	(34.4ft)	Capa	acity	Reach
heigh (m/ft		þ	4	b	45)	b	45)	b	45)	b	45)	b	45)	b	45)	b	45)	m (ft)
9.0m	kg															*7,310	*7,310	8.33
29.5ft	lb															*16,120	*16,120	(27.3)
7.5m	kg											*8,630	*8,630			*6,990	*6,990	9.35
24.6ft	lb											*19,030	*19,030			*15,410	*15,410	(30.7)
6.0m	kg									*10,230	*10,230	*9,440	9,210			*6,930	*6,930	10.05
19.7ft	lb									*22,550	*22,550	*20,810	20,300			*15,280	*15,280	(33.0)
4.5m	kg							*13,240	*13,240	*11,180	*11,180	*9,910	8,960			*7,050	6,970	10.48
14.8ft	lb							*29,190	*29,190	*24,650	*24,650	*21,850	19,750			*15,540	15,370	(34.4)
3.0m	kg					*20,970	*20,970	*15,180	*15,180	*12,230	11,390	*10,470	8,680	*8,810	6,820	*7,350	6,630	10.69
9.8ft	lb					*46,230	*46,230	*33,470	*33,470	*26,960	25,110	*23,080	19,140	*19,420	15,040	*16,200	14,620	(35.1)
1.5m	kg					*19,680	*19,680	*16,710	14,970	*13,130	10,920	*10,960	8,400	*9,440	6,680	*7,860	6,510	10.67
4.9ft	lb					*43,390	*43,390	*36,840	33,000	*28,950	24,070	*24,160	18,520	*20,810	14,730	*17,330	14,350	(35.0)
0.0m	kg					*19,280	*19,280	*17,450	14,450	*13,650	10,570	*11,200	8,190			*8,670	6,630	10.45
0.0ft	lb					*42,510	*42,510	*38,470	31,860	*30,090	23,300	*24,690	18,060			*19,110	14,620	(34.3)
-1.5m	kg			*12,650	*12,650	*23,060	21,950	*17,320	14,200	*13,600	10,370	*11,010	8,070			*9,490	7,020	9.99
-4.9ft	lb			*27,890	*27,890	*50,840	48,390	*38,180	31,310	*29,980	22,860	*24,270	17,790			*20,920	15,480	(32.8)
-3.0m	kg			*19,040	*19,040	*21,120	*21,120	*16,250	14,180	*12,810	10,340	*10,030	8,100			*9,500	7,800	9.27
-9.8ft	lb			*41,980	*41,980	*46,560	*46,560	*35,830	31,260	*28,240	22,800	*22,110	17,860			*20,940	17,200	(30.4)
-4.5m	kg			*23,210	*23,210	*17,930	*17,930	*14,030	*14,030	*10,830	10,510					*9,250	*9,250	8.21
-14.8ft	lb			*51,170	*51,170	*39,530	*39,530	*30,930	*30,930	*23,880	23,170					*20,390	*20,390	(26.9)
-6.0m	kg					*12,760	*12,760	*9,770	*9,770							*8,240	*8,240	6.65
-19.7ft	lb					*28,130	*28,130	*21,540	*21,540							*18,170	*18,170	(21.8)

9.00 m (29' 6") boom, 6.00 m (19' 8") arm equipped with 600 mm (24") triple grouser shoe.

									L	ift-poir	nt radiu	IS								At r	nax. re	each
Lift-poi		1.5m	(4.9ft)	3.0m	(9.8ft)	4.5m (14.8ft)	6.0m (19.7ft)	7.5m (24.6ft)	9.0m (29.5ft)	10.5m	(34.4ft)	12.0m	(39.4ft)	13.5m	(44.3ft)	Capa	acity	Reach
heigh (m/ft)			45)	b	45)		45)	b	4		4	b	4		4		4	b	45)		4	m (ft)
10.5m	kg																			*4,050	*4,050	11.58
34.4ft	lb																			*8,930	*8,930	(38.0)
9.0m	kg															*4,970	*4,970			*3,950	*3,950	12.52
29.5ft	lb															*10,960	*10,960			*8,710	*8,710	(41.1)
7.5m	kg													*5,950	*5,950	*5,630	*5,630			*3,940	*3,940	13.22
24.6ft	lb													*13,120	*13,120	*12,410	*12,410			*8,690	*8,690	(43.4)
6.0m	kg													*6,290	*6,290	*5,830	*5,830	*4,580	*4,580	*3,990	*3,990	13.71
19.7ft	lb													*13,870	*13,870	*12,850	*12,850	*10,100	*10,100	*8,800	*8,800	(45.0)
4.5m	kg									*8,870	*8,870	*7,590	*7,590	*6,720	*6,720	*6,080	5,790	*5,580	4,650	*4,120	*4,120	14.03
14.8ft	lb									*19,550	*19,550	*16,730	*16,730	*14,820	*14,820	*13,400	12,760	*12,300	10,250	*9,080	*9,080	(46.0)
3.0m	kg					.,	*18,150	,	,	.,		*8,290	*8,290	,	6,950	*6,370	5,570	*5,760	4,510	*4,320	4,100	14.19
9.8ft	lb					*40,010	*40,010	*28,110	*28,110	*21,980	*21,980	*18,280	*18,280	*15,790	15,320	*14,040	12,280	*12,700	9,940	*9,520	9,040	(46.5)
1.5m	kg						*9,590				-		8,340	*7,580	6,620	*6,620	5,350	*5,900	4,380	*4,610	4,000	14.18
4.9ft	lb					, .		,	,	,	-,	*19,670	18,390	-,	,	*14,590		*13,010	9,660	*10,160	8,820	(46.5)
0.0m	kg						*9,080					*9,400	7,930	*7,900		*6,820	5,160	*5,960	4,260	*5,000	4,000	14.01
0.0ft	lb					-		-				*20,720	17,480	*17,420	13,960	*15,040	11,380	*13,140	9,390	*11,020	8,820	(46.0)
-1.5m	kg	*4,880	*4,880	*6,310	*6,310	*10,540	*10,540	*15,390	13,460	*11,930	9,840	*9,660	7,630	*8,070	6,120	*6,890	5,010	*5,900	4,180	*5560	4,100	13.67
-4.9ft	lb	*10,760	*10,760	-		-		-				-	16,820	*17,790	13,490	-	11,050	*13,010	9,220	*12,260	9,040	(44.9)
-3.0m	kg	*7,270	,	.,	.,	, ,	*12,910		-,	,	.,	*9,650	7,450	*8,030		*6,770	4,930			*5,880	4,310	13.16
-9.8ft	lb	*16,030	*16,030	*19,600	*19,600	*28,460	*28,460	*33,310	29,260	*26,190	21,230	-	16,420	*17,700	13,180	*14,930	10,870			*12,960	9,500	(43.2)
-4.5m	kg	*9,770	*9,770	*11,720	*11,720	*16,010	*16,010	*14,330	13,270	*11,420	9,580	*9,320	7,390	*7,710	5,950	*6,360	4,930			*5,960	4,700	12.44
-14.8ft	lb	*21,540	*21,540	*25,840	*25,840	*35,300	*35,300	*31,590	29,260	*25,180	21,120	*20,550	16,290	*17,000	13,120	*14,020	10,870			*13,140	10,360	(40.8)
-6.0m	kg	*12,520	*12,520	*14,980	*14,980	*16,550	*16,550	*13,030	*13,030	*10,510	9,660	*8,580	7,450	*6,980	6,010					*5,970	5,340	11.48
-19.7ft	lb	*27,600	*27,600	*33,030	*33,030	*36,490	*36,490	*28,730	*28,730	*23,170	21,300	*18,920	16,420	*15,390	13,250					*13,160	11,770	(37.6)
-7.5m	kg			*17,690	*17,690	*13,760	*13,760	*11,070	*11,070	*8,990	*8,990	*7,230	*7,230							*5,850	*5,850	10.20
-24.6ft	lb			*39,000	*39,000	*30,340	*30,340	*24,410	*24,410	*19,820	*19,820	*15,940	*15,940							*12,900	*12,900	(33.5)
-9.0m	kg					*9,860	*9,860	*8,140	*8,140	*6,490	*6,490									*5,350	*5,350	8.48
-29.5ft	lb					*21,740	*21,740	*17,950	*17,950	*14,310	*14,310									*11,790	*11,790	(27.8)

- 1. Lifting capacity are based on ISO 10567.
- 2. Lifting capacity of the HX Series does not exceed 75% of tipping load with the machine on firm, level ground or 87% of full hydraulic capacity.
- 3. The Lift-point is bucket pivot mounting pin on the arm(without bucket mass). 4. (*) indicates load limited by hydraulic capacity.



BUCKET SELECTION GUIDE & DIGGING FORCE

BUCKETS











2.70 (3.53)

3.00 (3.92)

AE heaped	1.00 (1.31)
3 (yd3)	1.38 (1.80)
	2.20 (2.88)
	2.79 (3.65)
	3.00 (3.92)

HD 2.43 (3.18) 2.61 (3.41) 2.20 (2.88) 1.81 (2.37) 3.20 (4.19) 2.92 (3.82) 2.43 (3.18) 2.79 (3.65) 3.20 (4.19)

	Capacity m³ (yd³)			Weight kg (lb)	Tooth EtA	Recommendation mm (ft.in)							
			Width mm (in)			6,550 (21' 6") Boom		7,060 (23' 2") Boom				9,000 (29' 6") Boom	
	SAE heaped	CECE heaped	11111 (111)	kg (lb)	LIA	2,550 (8' 4") Arm	2,900 (9' 6") Arm	2,550 (8' 4") Arm	2,900 (9' 6") Arm	3,380 (11' 1") Arm	4,000 (13' 1") Arm	6,000 (19' 8") Arm	
(G)	1.00 (1.31)	0.90 (1.18)	940 (37.0")	1,425 (3,140)	3	•	•	•	•	•	•	•	
(G)	1.38 (1.80)	1.24 (1.62)	1,130 (44.5")	1,640 (3,620)	4	•	•	•	•	•	•	•	
(G)	2.20 (2.88)	1.93 (2.52)	1,600 (63.0")	2,020 (4,450)	5	•	•	•	•	•	•	x	
(G)	2.79 (3.65)	2.46 (3.22)	1,795 (71.0")	2,295 (5,060)	5	•	•	•	•			x	
(G)	3.00 (3.92)	2.64 (3.45)	1,905 (75.0")	2,430 (5,360)	6	•	0	•		•	A	x	
(H)	2.43 (3.18)	2.11 (2.76)	1,745 (68.7")	2,445 (5,390)	5	•	•	•	•	•	•	x	
(H)	3.20 (4.19)	2.82 (3.69)	2,015 (79.3")	2,860 (6,310)	6	0	0			A	A	х	
(H)	2.61 (3.41)	2.33 (3.05)	1,525 (60.0")	2,395 (5,280)	6	•	•	•	0	0	•	x	
(H)	2.92 (3.82)	2.60 (3.40)	1,675 (65.9")	2,525 (5,570)	6	•	0	•			A	x	
(R)	2.20 (2.88)	1.93 (2.52)	1,600 (63.0")	2,605 (5,740)	5	•	•	•	•	•	0	х	
(R)	2.43 (3.18)	2.11 (2.76)	1,745 (68.7")	2,730 (6,020)	5	•	•	•	•	0		x	
(R)	2.79 (3.65)	2.46 (3.22)	1,795 (70.7")	2,970 (6,550)	5	•	0	•			A	x	
(R)	3.20 (4.19)	2.82 (3.69)	2,015 (79.3")	3,235 (7,130)	6	0			A	A	A	х	
(R)	2.70 (3.53)	2.39 (3.13)	1,760 (69.3")	2,755 (6,070)	5	•	•	0	0			х	
(R)	3.00 (3.92)	2.76 (3.61)	1,955 (77.0")	3,040 (6,700)	6	0	0				A	х	
(R)	1.81 (2.37)	1.50 (1.96)	1,325 (52.2")	2,685 (5,920)	4	•	•	•	•	•	•	x	

- (G): General Purpose (H): Heavy duty
- (R): Rock-HD

- : Applicable for materials with density of 2,100 kg/m³ (3,500 lb/yd³) or less Applicable for materials with density of 1,800 kg/m³ (3,000 lb/yd³) or less
- : Applicable for materials with density of 1,500 kg/m³ (2,500 lb/yd³) or less
- \blacktriangle : Applicable for materials with density of 1,200 kg/m $^{\rm a}$ $\,$ (2,000 lb/yd $^{\rm a}$) or less
- x: Not Recommended

ATTACHMENT

Booms and arms are of all-welded, low-stress, full-box section design.

6,550 mm (21' 6"), 7,060 mm (8' 2"), 9,000 mm (29' 6") boom and 2,550 mm (8' 4"), 2,900 mm (9' 6"), 3,380 mm (11' 1"), 4,000 mm (13' 1"), 6,000 mm (19' 8") arms are available, Hyundai Bucket are all-welded, high-strength steel implements.

Boom	Length	mm (ft.in)	nm (ft.in) 6,550 (21' 6")				7,060 (23' 2")				
	Weight	kg (lb) 4,250 (9,370)				4,370 (9,630)				5,130 (11,310)	Damada
Λ μπ.	Length	mm (ft.in)	2,550 (8' 4")	2,900 (9' 6")	3,380 (11' 1")	2,550 (8' 4")	2,900 (9' 6")	3,380 (11' 1")	4,000 (13' 1")	6,000 (19' 8")	Remark
Arm	Weight	kg (lb)	2,450 (5,400)	2,650 (5,840)	2,670 (5,890)	2,450 (5,400)	2,650 (5,840)	2,670 (5,890)	2,730 (6,020)	3,260 (7,190)	
	SAE	kN	240.3 [262.1]	240.3 [262.1]	240.3 [262.1]	240.3 [262.1]	240.3 [262.1]	240.3 [262.1]	240.3 [262.1]	212.8	[]: Power
Bucket		kgf	24,500 [26,730]	24,500 [26,730]	24,500 [26,730]	24,500 [26,730]	24,500 [26,730]	24,500 [26,730]	24,500 [26,730]	21,700	
		lbf	54,010 [58,930]	54,010 [58,930]	54,010 [58,930]	54,010 [58,930]	54,010 [58,930]	54,010 [58,930]	54,010 [58,930]	47,840	
digging force	ISO	kN	279.5 [304.9]	279.5 [304.9]	279.5 [304.9]	279.5 [304.9]	279.5 [304.9]	279.5 [304.9]	279.5 [304.9]	247.1	
		kgf	28,500 [31,090]	28,500 [31,090]	28,500 [31,090]	28,500 [31,090]	28,500 [31,090]	28,500 [31,090]	28,500 [31,090]	25,200	
		lbf	62,830 [68,540]	62,830 [68,540]	62,830 [68,540]	62,830 [68,540]	62,830 [68,540]	62,830 [68,540]	62,830 [68,540]	55,560	
	SAE	kN	235.4 [256.7]	218.7 [238.6]	198.1 [216.1]	235.4 [256.7]	218.7 [238.6]	198.1 [216.1]	173.6 [189.4]	127.5	Boost
		kgf	24,000 [26,180]	22,300 [24,330]	20,200 [22,040]	24,000 [26,180]	22,300 [24,330]	20,200 [22,040]	17,700 [19,310]	13,000]
Arm crowd force		lbf	52,910 [57,720]	49,160 [53,640]	44.530 [48,590]	52,910 [57,720]	49,160 [53,640]	44,530 [48,590]	39,020 [42,570]	28,660	1
	ISO	kN	246.2 [268.5]	227.5 [248.2]	205.0 [223.6]	246.2 [268.5]	227.5 [248.2]	205.0 [223.6]	179.5 [195.7]	130.4	
		kgf	25,100 [27,380]	23,200 [25,310]	20,900 [22,800]	25,100 [27,380]	23,200 [25,310]	20,900 [22,800]	18,300 [19,960]	13,300	
		lbf	55,340 [60,360]	51,150 [55,800]	46,080 [50,270]	55,340 [60,360]	51,150 [55,800]	46,080 [50,270]	40,340 [44,000]	29,320	1

Note: Boom weight includes arm cylinder, piping, and pin Arm weight includes bucket cylinder, linkage, and pin

STANDARD / OPTION

ENGINE	STD	OPT
Cummins X12	•	
HYDRAULIC SYSTEM		
ntelligent Power Control (IPC)		
3-power mode, 2-work mode, user mode	•	
Variable Power Control	•	
Pump Flow Control	•	
Attachment Mode Flow Control		•
Engine Auto Idle	•	
Engine Auto Shutdown Control	•	
Hyundai Bio Hydraulic Oil (HBHO)		•
CAB & INTERIOR		
SO Standard cabin		
Rise-up type windshield wiper		
Radio / USB player	—	
Handsfree mobile phone system with USB	—	
12 volt power outlet (24V DC to 12V DC converter)	-	
Electric horn	-	
All-weather steel cab with 360° visibility	•	
Safety glass - Tempered glass	-	
Safety glass - Tempered glass with front laminated glass		•
Sliding fold-in front window	-	_
Sliding side window(LH)	•	
Lockable door	•	
Hot & cool box	•	
Storage compartment & Ashtray	•	
Transparent cabin roof-cover	•	
Sun visor	•	
Door and cab locks, one key	•	
Mechanical suspension seat with heater	•	
Pilot-operated slidable joystick	•	
Console box height adjust system	•	
Automatic climate control		
Air conditioner & heater	•	
Defroster	•	
Starting Aid (air grid heater) for cold weather	•	
Centralized monitoring		
8" LCD display	•	
Engine speed or Trip meter/Accel.	•	
Engine coolant temperature gauge	•	
Max power	•	
Low speed/High speed	•	
Auto idle	•	
Overload warning with alarm		•
Check Engine	•	
Air cleaner clogging	•	
Indicators	•	
ECO Gauges	•	
Fuel level gauge	•	
Hyd. oil temperature gauge	•	
Fuel warmer	•	
Warnings	•	
Communication error	•	
Low battery	•	
Clock	•	
Cabin lights		•
Cabin front window rain guard		•
Cabin roof-steel cover		•
Seat		
Adjustable air suspension seat with heater		•
Cabin FOPS (ISO 10262) Level 2		

Rearview camera AAVM (Advanced Around View Monitoring) Six front working lights (4 boom mounted, 2 front frame mounted) Travel alarm Rear work lamp Beacon lamp Automatic swing brake Boom holding system Arm holding system Safety lock valve for boom cylinder with overload warning device Safety lock valve for arm cylinder Swing Lock System Three outside rearview mirror ATTACHMENT Sooms 6.55m, 21' 6' 7.06m, 23' 2' 9.00m, 29' 6' Arms 2.25 m, 8' 4" 2.90 m, 9' 6'' 3.38 m, 11' 1" 4.00 m, 13' 1" 6.00 m, 19' 8" DTHERS Removable Clean-Out Dust Net for Cooler Removable Washer Tank Fuel Pre-Filter Fuel Warmer Self-Diagnostics System Hi MATE (Remote Management System) Batteries (2 × 12 V × 200 AH) Single-Acting Piping Kit (Clamshell, etc.) Rotating Piping Kit (Breaker, etc.) Double-Acting Piping Kit (Clamshell, etc.) Rotating Piping Kit (Clamshell, etc.) Rotating Piping Kit (Clamshell, etc.) Rotating Piping Kit (Glamshell, etc.) Rotating Piping Kit (Clamshell, etc.) Rotating Piping Kit (Glamshell, etc.) Rotating Piping Kit (Glamshell, etc.) Rotating Piping Kit (Clamshell, etc.) Rotating Piping Kit (Clamshell, etc.) Rotating Piping Kit (Clamshell, etc.) Rotating Piping Kit (Glamshell, etc.) Rotating	SAFETY	STD	
AAVM (Advanced Around View Monitoring) Six front working lights (4 boom mounted, 2 front frame mounted) Travel alarm Rear work lamp Rear work lamp Rear work lamp Reacon lamp Automatic swing brake Room holding system Arm holding system Arm holding system Arm holding system Safety lock valve for boom cylinder with overload warning device Safety lock valve for arm cylinder Swing Lock System Three outside rearview mirror ATTACHMENT Sooms 6.55m, 21 6 7 706m, 23' 2" 9.00m, 29' 6" Arms 3.38 m, 11' 1" 4.00 m, 13' 1" 6.00 m, 13' 1" 6.00 m, 13' 1" 6.00 m, 13' 1" 6.00 m, 13' 1" 6.01 m, 13' 1" 6.02 m, 13' 1" 6.03 m, 13' 1" 6.04 m, 13' 1" 6.05 m, 13' 1" 6.06 m, 13' 1" 6.07 m, 13' 1" 6.07 m, 13' 1" 6.08 m, 13' 1" 6.09 m, 13' 1" 6.10 m, 13' 1" 6	Battery master switch	•	Г
Six front working lights (4 boom mounted, 2 front frame mounted) Travel alarm Rear work lamp Beacon lamp Automatic swing brake Boom holding system Arm holding system Arm holding system Safety lock valve for boom cylinder with overload warning device Safety lock valve for arm cylinder Swing Lock System Three outside rearview mirror ATTACHMENT Booms 6.55m, 21' 6' 706m, 23' 2' 9.00m, 29' 6' Arms 2.95 m, 8' 4" 2.90 m, 9' 6" 3.38 m, 11' 1" 4.00 m, 13' 1" 6.00 m, 19' 8" DTHERS Removable Clean-Out Dust Net for Cooler Removable Washer Tank Fuel Pre-Filter Fuel Warmer Self-Diagnostics System Hi Matter (sc mote banagement System) Batteries (2 × 12 × 200 AH) Fuel Filler Pump (50 Ipm) Single-Acting Piping Kit (Clamshell, etc.) Robotating Piping	Rearview camera		T
mounted) Travel alarm Rear work lamp Beacon lamp Automatic swing brake Boom holding system Arm holding system Safety lock valve for boom cylinder with overload warning device Safety lock valve for arm cylinder Swing Lock System Three outside rearview mirror ATTACHMENT Sooms 6.55m, 21' 6' 7.06m, 23' 2' 9.00m, 29' 6' Arms 2.25 m, 8' 4" 2.90 m, 9' 6" 3.38 m, 11' 1" 4.00 m, 13' 1" 6.00 m, 19' 8" DTHERS Removable Clean-Out Dust Net for Cooler Removable Washer Tank Fuel Pre-Filter Fuel Warmer Self-Diagnostics System Hi MATE (Remote Management System) Batteries (2 × 12 V × 200 AH) Fuel Filler Pump (50 lpm) Batteries (2 × 12 V × 200 AH) Fuel Filler Pump (50 lpm) Bingle-Acting Piping Kit (Clamshell, etc.) Rotating Piping Kit (Greaker, etc.) Double-Acting Piping Kit (Clamshell, etc.) Rotating Piping Kit Quick Coupler Quick Coupler Boom Floating Control One Pedal Straight Travel System Fine Swing Control One Pedal Straight Travel System Fine Swing Control One Pedal Straight Travel System Fine Swing Control Accumulator for Lowering Work Equipment Pattern Change Valve (2 Patterns) Semi-Auto Grease(Pump&Gun) Removal CWT Air Cleaner - Wet Tool Kit JINDERCARRIAGE Lower Frame Under Cover (Additional) Lower Frame Under Cover (Normal) Track shoes Tirple Grouser Shoe (600 mm, 24") Tirple Grouser Shoe (600 mm, 28") Toolbe Grouser Shoe (600 mm, 24") Double Grouser Shoe (600 mm, 24")	AAVM (Advanced Around View Monitoring)		
Travel alarm Rear work lamp Beacon lamp Automatic swing brake Boom holding system Arm holding system Arm holding system Safety lock valve for boom cylinder with overload warning device Safety lock valve for arm cylinder Swing Lock System Three outside rearview mirror ATTACHMENT Stooms 6.55m, 21' 6' 7.06m, 23' 2' 9.00m, 29' 6' Arms 2.25 m, 8' 4" 2.29 m, 9' 6' 3.38 m, 11' 1" 4.00 m, 13' 1" 6.00 m, 19' 8" DTHERS Removable Clean-Out Dust Net for Cooler Removable Washer Tank Fuel Pre-Filter Fuel Warmer Self-Diagnostics System Hi MATE (Remote Management System) Batteries (2 × 12 V × 200 AH) Fuel Filler Pump (50 lpm) Single-Acting Piping Kit (Clamshell, etc.) Rotating Piping Kit (Greaker, etc.) Double-Acting Piping Kit (Clamshell, etc.) Roctating Piping Kit (Camshell, etc.) Roctating Piping Kit (Roctational) Lower Frame Under Cover (Normal) Triple Grouser Shoe (600 mm, 24") Triple Grouser Shoe (600 mm, 24") Triple Grouser Shoe (600 mm, 24") Double Grouser Shoe (600 mm, 24") Double Grouser Shoe (600 mm, 24") Double Grouser Shoe (600 mm, 24")	Six front working lights (4 boom mounted, 2 front frame	•	
Rear work lamp Beacon lamp Beacon lamp Automatic swing brake Boom holding system Safety lock valve for boom cylinder with overload warning device Safety lock valve for arm cylinder Swing Lock System Three outside rearview mirror ATTACHMENT Sooms 6.55m, 21' 6' 7.06m, 23' 2' 9.00m, 29' 6' Arms 2.55 m, 8' 4" 2.90 m, 9' 6" 3.38 m, 11' 1" 4.00 m, 13' 1" 6.00 m, 19' 8" DTHERS Removable Clean-Out Dust Net for Cooler Removable Washer Tank Fuel Pre-Filter Fuel Warmer Self-Diagnostics System Hi MATE (Remote Management System) Batteries (2 × 12 V × 200 AH) Fuel Filler Pump (50 Ipm) Single-Acting Piping Kit (Clamshell, etc.) Rotating Piping Kit (Clamshell, etc.) Rotating Piping Kit (Clamshell, etc.) Rotating Piping Kit (Quick Coupler Boom Floating Control One Pedal Straight Travel System Fine Swing Control One Pedal Straight Travel System Fine S			H
Beacon lamp Automatic swing brake Boom holding system Arm holding system Safety lock valve for boom cylinder with overload warning device Safety lock valve for arm cylinder Swing Lock System Three outside rearview mirror ATTACHMENT Sooms Sefety lock valve for arm cylinder Swing Lock System Three outside rearview mirror ATTACHMENT Sooms Sefery lock valve for arm cylinder Sooms Sefery lock valve for arm cylinder Swing Lock System Three outside rearview mirror ATTACHMENT Sooms Sefery lock valve for arm cylinder Sooms Sefery lock valve for arm cylinder Sefery lock			H
Automatic swing brake Boom holding system Arm holding system Safety lock valve for boom cylinder with overload warning device Safety lock valve for arm cylinder Swing Lock System Three outside rearview mirror ATTACHMENT Booms 6.55m, 21' 6' 7.06m, 23' 2" 9.00m, 29' 6" Arms 2.25 m, 8' 4" 2.290 m, 9' 6" 3.38 m, 11' 1" 4.00 m, 13' 1" 6.00 m, 19' 8" DTHERS Removable Clean-Out Dust Net for Cooler Removable Washer Tank Fuel Pre-Filter Fuel Warmer Self-Diagnostics System Hi MATE (Remote Management System) Batteries (2 × 12 V × 200 AH) Fuel Filler Pump (50 Ipm) Single-Acting Piping Kit (Breaker, etc.) Double-Acting Piping Kit (Clamshell, etc.) Rotating Piping Kit (Clamshell			t
Arm holding system Safety lock valve for boom cylinder with overload warning device Safety lock valve for arm cylinder Swing Lock System Three outside rearview mirror ATTACHMENT Booms 6.55m, 21' 6" 7.06m, 23' 2" 9.00m, 29' 6" Arms 2.25 m, 8' 4" 2.90 m, 9' 6" 3.38 m, 11' 1" 4.00 m, 13' 1" 6.00 m, 13' 1" 6.00 m, 19' 8" DTHERS Removable Clean-Out Dust Net for Cooler Removable Washer Tank Fuel Pre-Filter Fuel Warmer Self-Diagnostics System Hi MATE (Remote Management System) Batteries (2 × 12 V × 200 AH) Fuel Filler Pump (50 lpm) Single-Acting Piping Kit (Breaker, etc.) Double-Acting Piping Kit (Clamshell, etc.) Rotating Piping Kit (Clamshell, etc.) Rotating Piping Kit Quick Coupler Boom Floating Control One Pedal Straight Travel System Fine Swing Control Accumulator for Lowering Work Equipment Accumulator for Lowering Work Equipment Pattern Change Valve (2 Patterns) Semi-Auto Grease(Pump&Gun) Removal CWT Air Cleaner - Wet Tool Kit JINDERCARRIAGE Lower Frame Under Cover (Additional) Lower Frame Under Cover (Additional) Lower Frame Under Cover (Mormal) Friple Grouser Shoe (600 mm, 24") Triple Grouser Shoe (600 mm, 22") Triple Grouser Shoe (600 mm, 24")	Automatic swing brake	•	t
Safety lock valve for boom cylinder with overload warning device Safety lock valve for arm cylinder Swing Lock System Three outside rearview mirror ATTACHMENT Sooms 6.50ms 6.50ms 6.50ms 7.60m, 23' 2" 9.00m, 29' 6" Arms 2.25 m, 8' 4" 2.29 m, 9' 6" 3.38 m, 11' 1" 4.00 m, 13' 1" 6.00 m, 19' 8" DTHERS Removable Clean-Out Dust Net for Cooler Removable Washer Tank Fuel Pre-Filter Fuel Warmer Self-Diagnostics System Hi MATE (Remote Management System) Batteries (2 × 12 V × 200 AH) Fuel Filler Pump (50 lpm) Single-Acting Piping Kit (Breaker, etc.) Double-Acting Piping Kit (Breaker, etc.) Double-Acting Piping Kit (Clamshell, etc.) Rotating Piping Kit (Clamshell, etc.) Rotating Piping Kit (Open Soom Floating Control One Pedal Straight Travel System Fine Swing Control Accumulator for Lowering Work Equipment Pattern Change Valve (2 Patterns) Semi-Auto Grease(Pump&Gun) Removal CWT Air Cleaner - Wet Tool Kit INDERCARRIAGE Lower Frame Under Cover (Additional) Lower Frame Under Cover (Additional) Lower Frame Under Cover (Additional) Lower Frame Under Cover (Normal) Friple Grouser Shoe (600 mm, 24") Triple Grouser Shoe (600 mm, 22") Triple Grouser Shoe (600 mm, 24")	Boom holding system	•	T
device Safety lock valve for arm cylinder Swing Lock System Three outside rearview mirror ATTACHMENT Booms 6.55m, 21' 6" 7.06m, 23' 2" 9.0m, 29' 6" Arms 2.55 m, 8' 4" 2.90 m, 9' 6" 3.38 m, 11' 1" 4.00 m, 13' 1" 6.00 m, 19' 8" DTHERS Removable Clean-Out Dust Net for Cooler Removable Washer Tank Fuel Pre-Filter Fuel Warmer Self-Diagnostics System Hi MATE (Remote Management System) Batteries (2 × 12 V × 200 AH) Fuel Filler Pump (50 lpm) Single-Acting Piping Kit (Breaker, etc.) Double-Acting Piping Kit (Breaker, etc.) Double-Acting Piping Kit (Clamshell, etc.) Rotating Piping Kit Quick Coupler Boom Floating Control One Pedal Straight Travel System Fine Swing Control Accumulator for Lowering Work Equipment Pattern Change Valve (2 Patterns) Semi-Auto Grease(Pump&Gun) Removal CWT Air Cleaner - Wet Tool Kit JNDERCARRIAGE Lower Frame Under Cover (Additional) Lower Frame Under Cover (Additional) Lower Frame Under Cover (Mormal) Friele Grouser Shoe (600 mm, 24") Triple Grouser Shoe (600 mm, 28") Triple Grouser Shoe (600 mm, 24")	Arm holding system	•	
Swing Lock System Three outside rearview mirror ATTACHMENT Sooms 6.55m, 21' 6" 7.06m, 23' 2" 9.00m, 29' 6" Arms 2.55 m, 8' 4" 2.90 m, 9' 6" 3.38 m, 11' 1" 4.00 m, 13' 1" 6,00 m, 19' 8" DTHERS Removable Clean-Out Dust Net for Cooler Removable Washer Tank Fuel Pre-Filter Fuel Warmer Self-Diagnostics System Hi MATE (Remote Management System) Batteries (2 × 12 V × 200 AH) Fuel Filler Pump (50 lpm) Single-Acting Piping Kit (Clamshell, etc.) Rotating Piping Kit (Rreaker, etc.) Double-Acting Piping Kit (Rreaker, etc.) Double-Acting Piping Kit (Rreaker, etc.) Double-Acting Piping Kit (Clamshell, etc.) Rotating Piping Kit Quick Coupler Boom Floating Control One Pedal Straight Travel System Fine Swing Control Accumulator for Lowering Work Equipment Pattern Change Valve (2 Patterns) Semi-Auto Grease(Pump&Gun) Removal CWT Air Cleaner - Wet Tool Kit JINDERCARRIAGE Lower Frame Under Cover (Additional) Lower Frame Under Cover (Normal) Frack shoes Triple Grouser Shoe (600 mm, 24") Double Grouser Shoe (600 mm, 24")	Safety lock valve for boom cylinder with overload warning device		
Three outside rearview mirror ATTACHMENT Booms 6.55m, 21' 6" 7.06m, 23' 2" 9.00m, 29' 6" Arms 2.55 m, 8' 4" 2.90 m, 9' 6" 3.38 m, 11' 1" 4.00 m, 13' 1" 6.00 m, 19' 8" DTHERS Removable Clean-Out Dust Net for Cooler Removable Washer Tank Fuel Pre-Filter Fuel Warmer Self-Diagnostics System Hi MATE (Remote Management System) Batteries (2 × 12 V × 200 AH) Fuel Filler Pump (50 lpm) Single-Acting Piping Kit (Breaker, etc.) Double-Acting Piping Kit (Reaker, etc.) Double-Acting Piping Kit (Reaker, etc.) Rotating Piping Kit (Reaker, etc.) Double-Acting Piping Kit (Palain Piping Control Accumulator for Lowering Work Equipment Pattern Change Valve (2 Patterns) Semi-Auto Grease(Pump&Gun) Removal CWT Air Cleaner - Wet Tool Kit JNDERCARRIAGE Lower Frame Under Cover (Additional) Lower Frame Under Cover (Normal) Friple Grouser Shoe (600 mm, 24") Triple Grouser Shoe (600 mm, 28") Triple Grouser Shoe (600 mm, 26") Double Grouser Shoe (600 mm, 26")	Safety lock valve for arm cylinder		L
ATTACHMENT Sooms 6.55m, 21' 6" 7.06m, 23' 2" 9.00m, 29' 6" Arms 2.55 m, 8' 4" 2.90 m, 9' 6" 3.38 m, 11' 1" 4.00 m, 13' 1" 6,00 m, 19' 8" DTHERS Removable Clean-Out Dust Net for Cooler Removable Washer Tank Fuel Pre-Filter Fuel Warmer Self-Diagnostics System In IMATE (Remote Management System) Batteries (2 × 12 V × 200 AH) Fuel Filler Pump (50 lpm) Single-Acting Piping Kit (Breaker, etc.) Double-Acting Piping Kit (Breaker, etc.) Rotating Piping Kit (Clamshell, etc.) Rotating Piping Kit (Clamshell, etc.) Rotating Piping Kit (Duick Coupler Piping Quick Coupler Piping Quick Coupler Piping Accumulator for Lowering Work Equipment Pattern Change Valve (2 Patterns) Semi-Auto Grease(Pump&Gun) Removal CWT Air Cleaner - Wet Tool Kit JNDERCARRIAGE Lower Frame Under Cover (Additional) Lower Frame Under Cover (Normal) Frack shoes Triple Grouser Shoe (600 mm, 24") Triple Grouser Shoe (800 mm, 24") Triple Grouser Shoe (800 mm, 24") Triple Grouser Shoe (600 mm, 24")			L
Actions 6.55m, 21' 6" 7.06m, 23' 2" 9.00m, 29' 6" Actions 2.55 m, 8' 4" 2.90 m, 9' 6" 3.38 m, 11' 1" 4.00 m, 13' 1" 6.00 m, 19' 8" DTHERS Removable Clean-Out Dust Net for Cooler Removable Washer Tank Fuel Pre-Filter Fuel Warmer Self-Diagnostics System Hi MATE (Remote Management System) Batteries (2 × 12 V × 200 AH) Fuel Filler Pump (50 lpm) Single-Acting Piping Kit (Breaker, etc.) Double-Acting Piping Kit (Breaker, etc.) Rotating Piping Kit Quick Coupler Boom Floating Control One Pedal Straight Travel System Fine Swing Control Accumulator for Lowering Work Equipment Pattern Change Valve (2 Patterns) Semi-Auto Grease(Pump&Gun) Removal CWT Air Cleaner - Wet Tool Kit JNDERCARRIAGE Lower Frame Under Cover (Additional) Lower Frame Under Cover (Normal) Frack shoes Triple Grouser Shoe (600 mm, 24") Triple Grouser Shoe (800 mm, 22") Triple Grouser Shoe (800 mm, 32") Triple Grouser Shoe (800 mm, 32") Triple Grouser Shoe (600 mm, 24") Triple Grouser Shoe (600 mm, 24") Triple Grouser Shoe (600 mm, 36") Double Grouser Shoe (600 mm, 36") Double Grouser Shoe (600 mm, 24")		•	
6.55m, 21' 6' 7.06m, 23' 2" 9.00m, 29' 6' Arms 2.255 m, 8' 4" 2.90 m, 9' 6" 3.38 m, 11' 1" 4.00 m, 13' 1" 6.00 m, 19' 8" DTHERS Removable Clean-Out Dust Net for Cooler Removable Washer Tank Fuel Pre-Filter Fuel Parent Fuel Remote Management System) Batteries (2 × 12 V × 200 AH) Fuel Filler Pump (50 lpm) Single-Acting Piping Kit (Breaker, etc.) Double-Acting Piping Kit (Clamshell, etc.) Rotating Piping Kit	ATTACHMENT		
### Process of Company of Compan	Booms		
Arms 2.55 m, 8' 4" 2.90 m, 9' 6" 3.38 m, 11' 1" 4.00 m, 13' 1" 6.00 m, 19' 8" DTHERS Removable Clean-Out Dust Net for Cooler Removable Washer Tank Fuel Pre-Filter Fuel Warmer Self-Diagnostics System Hi MATE (Remote Management System) Batteries (2 × 12 V × 200 AH) Fuel Filler Pump (50 lpm) Single-Acting Piping Kit (Breaker, etc.) Double-Acting Piping Kit (Clamshell, etc.) Rotating Piping Kit Quick Coupler Boom Floating Control One Pedal Straight Travel System Pattern Change Valve (2 Patterns) Semi-Auto Grease(Pump&Gun) Removal CWT Air Cleaner - Wet Tool Kit JNDERCARRIAGE Lower Frame Under Cover (Additional) Lower Frame Under Cover (Normal) **rack shoes** Triple Grouser Shoe (600 mm, 24") Triple Grouser Shoe (800 mm, 32") Triple Grouser Shoe (600 mm, 24")	6.55m, 21' 6"		1
Arms 2.55 m, 8' 4" 2.90 m, 9' 6" 3.38 m, 11' 1" 4.00 m, 13' 1" 6,00 m, 19' 8" DTHERS Removable Clean-Out Dust Net for Cooler Removable Washer Tank Fuel Pre-Filter Fuel Warmer Self-Diagnostics System Hi MATE (Remote Management System) Batteries (2 × 12 V × 200 AH) Fuel Filler Pump (50 lpm) Single-Acting Piping Kit (Breaker, etc.) Double-Acting Piping Kit (Clamshell, etc.) Rotating Piping Kit Quick Coupler Piping Quick Coupler Piping Quick Coupler Piping Work Equipment Pattern Change Valve (2 Patterns) Semi-Auto Grease(Pump&Gun) Removal CWT Air Cleaner - Wet Tool Kit JNDERCARRIAGE Lower Frame Under Cover (Additional) Lower Frame Under Cover (Normal) Frack shoes Triple Grouser Shoe (600 mm, 24") Triple Grouser Shoe (800 mm, 32") Triple Grouser Shoe (600 mm, 24")	· · · · · · · · · · · · · · · · · · ·	•	\vdash
2.55 m, 8' 4" 2.90 m, 9' 6" 3.38 m, 11' 1" 4,00 m, 13' 1" 6,00 m, 19' 8" DTHERS Removable Clean-Out Dust Net for Cooler Removable Washer Tank • Fuel Pre-Filter Fuel Warmer Self-Diagnostics System Hi MATE (Remote Management System) Batteries (2 × 12 V × 200 AH) Fuel Filler Pump (50 lpm) Single-Acting Piping Kit (Breaker, etc.) Double-Acting Piping Kit (Breaker, etc.) Double-Acting Piping Kit (Quick Coupler Piping Quick Coupler Piping Quick Coupler Boom Floating Control One Pedal Straight Travel System Fine Swing Control Accumulator for Lowering Work Equipment Pattern Change Valve (2 Patterns) Semi-Auto Grease(Pump&Gun) Removal CWT Air Cleaner - Wet Tool Kit JINDERCARRIAGE Lower Frame Under Cover (Additional) Lower Frame Under Cover (Normal) **Triple Grouser Shoe (600 mm, 24") Triple Grouser Shoe (800 mm, 32") Triple Grouser Shoe (900 mm, 36") Double Grouser Shoe (600 mm, 24") Triple Grouser Shoe (900 mm, 36") Double Grouser Shoe (600 mm, 24")			L
2.90 m, 9' 6" 3.38 m, 11' 1" 4,00 m, 13' 1" 6,00 m, 19' 8" DTHERS Removable Clean-Out Dust Net for Cooler Removable Washer Tank • Fuel Pre-Filter Fuel Warmer Self-Diagnostics System Hi MATE (Remote Management System) Batteries (2 × 12 V × 200 AH) Fuel Filler Pump (50 lpm) Single-Acting Piping Kit (Breaker, etc.) Double-Acting Piping Kit (Breaker, etc.) Double-Acting Piping Kit (Clamshell, etc.) Rotating Piping Kit Quick Coupler Piping Quick Coupler Boom Floating Control One Pedal Straight Travel System Fine Swing Control Accumulator for Lowering Work Equipment Pattern Change Valve (2 Patterns) Semi-Auto Grease(Pump&Gun) Removal CWT Air Cleaner - Wet Tool Kit JINDERCARRIAGE Lower Frame Under Cover (Additional) Lower Frame Under Cover (Normal) Frack shoes Triple Grouser Shoe (600 mm, 24") Triple Grouser Shoe (800 mm, 32") Triple Grouser Shoe (600 mm, 24") Triple Grouser Shoe (600 mm, 26") Triple Grouser Shoe (600 mm, 26") Double Grouser Shoe (600 mm, 26")			Г
4.00 m, 13' 1" 4.00 m, 13' 1" 6.00 m, 19' 8" DTHERS Removable Clean-Out Dust Net for Cooler Removable Washer Tank Fuel Pre-Filter Fuel Warmer Self-Diagnostics System Hi MATE (Remote Management System) Batteries (2 × 12 V × 200 AH) Fuel Filler Pump (50 lpm) Single-Acting Piping Kit (Breaker, etc.) Double-Acting Piping Kit (Clamshell, etc.) Rotating Piping Kit (Quick Coupler Piping Quick Coupler Boom Floating Control One Pedal Straight Travel System Fine Swing Control Accumulator for Lowering Work Equipment Pattern Change Valve (2 Patterns) Semi-Auto Grease(Pump&Gun) Removal CWT Air Cleaner - Wet Tool Kit JNDERCARRIAGE Lower Frame Under Cover (Additional) Lower Frame Under Cover (Normal) Frack shoes Triple Grouser Shoe (600 mm, 24") Triple Grouser Shoe (800 mm, 32") Triple Grouser Shoe (600 mm, 24") Triple Grouser Shoe (600 mm, 24") Triple Grouser Shoe (600 mm, 24") Triple Grouser Shoe (600 mm, 26") Double Grouser Shoe (600 mm, 26") Double Grouser Shoe (600 mm, 26")			t
DTHERS Removable Clean-Out Dust Net for Cooler Removable Washer Tank Fuel Pre-Filter Fuel Warmer Self-Diagnostics System Hi MATE (Remote Management System) Batteries (2 × 12 V × 200 AH) Fuel Filler Pump (50 lpm) Single-Acting Piping Kit (Breaker, etc.) Double-Acting Piping Kit (Clamshell, etc.) Rotating Piping Kit Quick Coupler Piping Quick Coupler Piping Quick Coupler Boom Floating Control One Pedal Straight Travel System Fine Swing Control Accumulator for Lowering Work Equipment Pattern Change Valve (2 Patterns) Semi-Auto Grease(Pump&Gun) Removal CWT Air Cleaner - Wet Tool Kit JINDERCARRIAGE Lower Frame Under Cover (Additional) Lower Frame Under Cover (Normal) **rack shoes** Triple Grouser Shoe (600 mm, 24") Triple Grouser Shoe (800 mm, 32") Triple Grouser Shoe (900 mm, 36") Double Grouser Shoe (600 mm, 24")	3.38 m, 11' 1"	•	t
Removable Clean-Out Dust Net for Cooler Removable Washer Tank Preel Pree-Filter Fuel Warmer Self-Diagnostics System Hi MATE (Remote Management System) Batteries (2 × 12 V × 200 AH) Fuel Filler Pump (50 lpm) Single-Acting Piping Kit (Breaker, etc.) Double-Acting Piping Kit (Clamshell, etc.) Rotating Piping Kit (Quick Coupler Piping Quick Coupler Boom Floating Control One Pedal Straight Travel System Fine Swing Control Accumulator for Lowering Work Equipment Pattern Change Valve (2 Patterns) Semi-Auto Grease(Pump&Gun) Removal CWT Air Cleaner - Wet Tool Kit JINDERCARRIAGE Lower Frame Under Cover (Additional) Lower Frame Under Cover (Normal) **rack shoes** Triple Grouser Shoe (600 mm, 24") Triple Grouser Shoe (800 mm, 32") Triple Grouser Shoe (900 mm, 36") Double Grouser Shoe (600 mm, 24")	4,00 m, 13' 1"		T
Removable Clean-Out Dust Net for Cooler Removable Washer Tank Fuel Pre-Filter Fuel Warmer Self-Diagnostics System Hi MATE (Remote Management System) Batteries (2 × 12 V × 200 AH) Fuel Filler Pump (50 lpm) Single-Acting Piping Kit (Breaker, etc.) Double-Acting Piping Kit (Clamshell, etc.) Rotating Piping Kit Quick Coupler Piping Quick Coupler Boom Floating Control One Pedal Straight Travel System Fine Swing Control Accumulator for Lowering Work Equipment Pattern Change Valve (2 Patterns) Semi-Auto Grease(Pump&Gun) Removal CWT Air Cleaner - Wet Tool Kit JINDERCARRIAGE Lower Frame Under Cover (Additional) Lower Frame Under Cover (Normal) Frack shoes Triple Grouser Shoe (600 mm, 24") Triple Grouser Shoe (900 mm, 36") Double Grouser Shoe (600 mm, 24") Triple Grouser Shoe (600 mm, 24")	6,00 m, 19' 8"		
Removable Washer Tank Fuel Pre-Filter Fuel Warmer Self-Diagnostics System Hi MATE (Remote Management System) Batteries (2 × 12 V × 200 AH) Fuel Filler Pump (50 lpm) Single-Acting Piping Kit (Breaker, etc.) Double-Acting Piping Kit (Clamshell, etc.) Rotating Piping Kit Quick Coupler Piping Quick Coupler Piping Quick Coupler Boom Floating Control One Pedal Straight Travel System Fine Swing Control Accumulator for Lowering Work Equipment Pattern Change Valve (2 Patterns) Semi-Auto Grease(Pump&Gun) Removal CWT Air Cleaner - Wet Tool Kit JINDERCARRIAGE Lower Frame Under Cover (Additional) Lower Frame Under Cover (Normal) Track shoes Triple Grouser Shoe (600 mm, 24") Triple Grouser Shoe (900 mm, 36") Double Grouser Shoe (600 mm, 24") Triple Grouser Shoe (600 mm, 24") Triple Grouser Shoe (600 mm, 24")	OTHERS		
Fuel Pre-Filter Fuel Warmer Self-Diagnostics System Hi MATE (Remote Management System) Batteries (2 × 12 V × 200 AH) Fuel Filler Pump (50 lpm) Single-Acting Piping Kit (Breaker, etc.) Double-Acting Piping Kit (Clamshell, etc.) Rotating Piping Kit Quick Coupler Piping Quick Coupler Boom Floating Control One Pedal Straight Travel System Fine Swing Control Accumulator for Lowering Work Equipment Pattern Change Valve (2 Patterns) Semi-Auto Grease(Pump&Gun) Removal CWT Air Cleaner - Wet Tool Kit JINDERCARRIAGE Lower Frame Under Cover (Additional) Lower Frame Under Cover (Normal) **rack shoes** Triple Grouser Shoe (600 mm, 24") Triple Grouser Shoe (800 mm, 32") Triple Grouser Shoe (600 mm, 24") Triple Grouser Shoe (600 mm, 24") Triple Grouser Shoe (600 mm, 36") Double Grouser Shoe (600 mm, 24")	Removable Clean-Out Dust Net for Cooler	•	
Fuel Warmer Self-Diagnostics System Hi MATE (Remote Management System) Batteries (2 × 12 V × 200 AH) Fuel Filler Pump (50 lpm) Single-Acting Piping Kit (Breaker, etc.) Double-Acting Piping Kit (Clamshell, etc.) Rotating Piping Kit Quick Coupler Piping Quick Coupler Boom Floating Control One Pedal Straight Travel System Fine Swing Control Accumulator for Lowering Work Equipment Pattern Change Valve (2 Patterns) Semi-Auto Grease(Pump&Gun) Removal CWT Air Cleaner - Wet Tool Kit JINDERCARRIAGE Lower Frame Under Cover (Additional) Lower Frame Under Cover (Normal) **rack shoes** Triple Grouser Shoe (600 mm, 24") Triple Grouser Shoe (900 mm, 36") Double Grouser Shoe (600 mm, 24") Triple Grouser Shoe (600 mm, 24") Triple Grouser Shoe (600 mm, 24") Triple Grouser Shoe (600 mm, 36") Double Grouser Shoe (600 mm, 24")	Removable Washer Tank	•	
Self-Diagnostics System Hi MATE (Remote Management System) Batteries (2 × 12 V × 200 AH) Fuel Filler Pump (50 lpm) Single-Acting Piping Kit (Breaker, etc.) Double-Acting Piping Kit (Clamshell, etc.) Rotating Piping Kit Quick Coupler Piping Quick Coupler Boom Floating Control One Pedal Straight Travel System Fine Swing Control Accumulator for Lowering Work Equipment Pattern Change Valve (2 Patterns) Semi-Auto Grease(Pump&Gun) Removal CWT Air Cleaner - Wet Tool Kit JINDERCARRIAGE Lower Frame Under Cover (Additional) Lower Frame Under Cover (Normal) **rack shoes** Triple Grouser Shoe (600 mm, 24") Triple Grouser Shoe (800 mm, 32") Triple Grouser Shoe (600 mm, 24") Triple Grouser Shoe (600 mm, 36") Double Grouser Shoe (600 mm, 24")	Fuel Pre-Filter	•	L
Hi MATE (Remote Management System) Batteries (2 × 12 V × 200 AH) Fuel Filler Pump (50 lpm) Single-Acting Piping Kit (Breaker, etc.) Double-Acting Piping Kit (Clamshell, etc.) Rotating Piping Kit Quick Coupler Piping Quick Coupler Boom Floating Control One Pedal Straight Travel System Fine Swing Control Accumulator for Lowering Work Equipment Pattern Change Valve (2 Patterns) Semi-Auto Grease(Pump&Gun) Removal CWT Air Cleaner - Wet Tool Kit JINDERCARRIAGE Lower Frame Under Cover (Additional) Lower Frame Under Cover (Normal) **rack shoes** Triple Grouser Shoe (600 mm, 24") Triple Grouser Shoe (800 mm, 32") Triple Grouser Shoe (900 mm, 36") Double Grouser Shoe (600 mm, 24")		•	L
Batteries (2 × 12 V × 200 AH) Fuel Filler Pump (50 lpm) Single-Acting Piping Kit (Breaker, etc.) Double-Acting Piping Kit (Clamshell, etc.) Rotating Piping Kit Quick Coupler Piping Quick Coupler Boom Floating Control One Pedal Straight Travel System Fine Swing Control Accumulator for Lowering Work Equipment Pattern Change Valve (2 Patterns) Semi-Auto Grease(Pump&Gun) Removal CWT Air Cleaner - Wet Tool Kit JINDERCARRIAGE Lower Frame Under Cover (Additional) Lower Frame Under Cover (Normal) **rack shoes** Triple Grouser Shoe (600 mm, 24") Triple Grouser Shoe (800 mm, 32") Triple Grouser Shoe (900 mm, 36") Double Grouser Shoe (600 mm, 24")		•	L
Fuel Filler Pump (50 lpm) Single-Acting Piping Kit (Breaker, etc.) Double-Acting Piping Kit (Clamshell, etc.) Rotating Piping Kit Quick Coupler Piping Quick Coupler Boom Floating Control One Pedal Straight Travel System Fine Swing Control Accumulator for Lowering Work Equipment Pattern Change Valve (2 Patterns) Semi-Auto Grease(Pump&Gun) Removal CWT Air Cleaner - Wet Tool Kit JNDERCARRIAGE Lower Frame Under Cover (Additional) Lower Frame Under Cover (Normal) **rack shoes** Triple Grouser Shoe (600 mm, 24") Triple Grouser Shoe (800 mm, 32") Triple Grouser Shoe (900 mm, 36") Double Grouser Shoe (600 mm, 24")			H
Single-Acting Piping Kit (Breaker, etc.) Double-Acting Piping Kit (Clamshell, etc.) Rotating Piping Kit Quick Coupler Piping Quick Coupler Boom Floating Control One Pedal Straight Travel System Fine Swing Control Accumulator for Lowering Work Equipment Pattern Change Valve (2 Patterns) Semi-Auto Grease(Pump&Gun) Removal CWT Air Cleaner - Wet Tool Kit JNDERCARRIAGE Lower Frame Under Cover (Additional) Lower Frame Under Cover (Normal) **rack shoes** Triple Grouser Shoe (600 mm, 24") Triple Grouser Shoe (800 mm, 32") Triple Grouser Shoe (900 mm, 36") Double Grouser Shoe (600 mm, 24")		-	H
Double-Acting Piping Kit (Clamshell, etc.) Rotating Piping Kit Quick Coupler Piping Quick Coupler Boom Floating Control One Pedal Straight Travel System Fine Swing Control Accumulator for Lowering Work Equipment Pattern Change Valve (2 Patterns) Semi-Auto Grease(Pump&Gun) Removal CWT Air Cleaner - Wet Tool Kit JNDERCARRIAGE Lower Frame Under Cover (Additional) Lower Frame Under Cover (Normal) Frack shoes Triple Grouser Shoe (600 mm, 24") Triple Grouser Shoe (800 mm, 32") Triple Grouser Shoe (900 mm, 36") Double Grouser Shoe (600 mm, 24")			H
Rotating Piping Kit Quick Coupler Piping Quick Coupler Boom Floating Control One Pedal Straight Travel System Fine Swing Control Accumulator for Lowering Work Equipment Pattern Change Valve (2 Patterns) Semi-Auto Grease(Pump&Gun) Removal CWT Air Cleaner - Wet Tool Kit JNDERCARRIAGE Lower Frame Under Cover (Additional) Lower Frame Under Cover (Normal) Track shoes Triple Grouser Shoe (600 mm, 24") Triple Grouser Shoe (800 mm, 32") Triple Grouser Shoe (900 mm, 36") Double Grouser Shoe (600 mm, 24")	0 0 1 0 1		H
Quick Coupler Piping Quick Coupler Boom Floating Control One Pedal Straight Travel System Fine Swing Control Accumulator for Lowering Work Equipment Pattern Change Valve (2 Patterns) Semi-Auto Grease(Pump&Gun) Removal CWT Air Cleaner - Wet Tool Kit JNDERCARRIAGE Lower Frame Under Cover (Additional) Lower Frame Under Cover (Normal) Frack shoes Triple Grouser Shoe (600 mm, 24") Triple Grouser Shoe (800 mm, 32") Triple Grouser Shoe (900 mm, 36") Double Grouser Shoe (600 mm, 24")			t
Quick Coupler Boom Floating Control One Pedal Straight Travel System Fine Swing Control Accumulator for Lowering Work Equipment Pattern Change Valve (2 Patterns) Semi-Auto Grease(Pump&Gun) Removal CWT Air Cleaner - Wet Tool Kit JNDERCARRIAGE Lower Frame Under Cover (Additional) Lower Frame Under Cover (Normal) Frack shoes Triple Grouser Shoe (600 mm, 24") Triple Grouser Shoe (800 mm, 32") Triple Grouser Shoe (900 mm, 36") Double Grouser Shoe (600 mm, 24")	Quick Coupler Piping		T
One Pedal Straight Travel System Fine Swing Control Accumulator for Lowering Work Equipment Pattern Change Valve (2 Patterns) Semi-Auto Grease(Pump&Gun) Removal CWT Air Cleaner - Wet Tool Kit JNDERCARRIAGE Lower Frame Under Cover (Additional) Lower Frame Under Cover (Normal) Track shoes Triple Grouser Shoe (600 mm, 24") Triple Grouser Shoe (800 mm, 32") Triple Grouser Shoe (900 mm, 36") Double Grouser Shoe (600 mm, 24")	Quick Coupler		
Fine Swing Control Accumulator for Lowering Work Equipment Pattern Change Valve (2 Patterns) Semi-Auto Grease(Pump&Gun) Removal CWT Air Cleaner - Wet Tool Kit JNDERCARRIAGE Lower Frame Under Cover (Additional) Lower Frame Under Cover (Normal) Frack shoes Triple Grouser Shoe (600 mm, 24") Triple Grouser Shoe (800 mm, 32") Triple Grouser Shoe (900 mm, 36") Double Grouser Shoe (600 mm, 24")	Boom Floating Control		L
Accumulator for Lowering Work Equipment Pattern Change Valve (2 Patterns) Semi-Auto Grease(Pump&Gun) Removal CWT Air Cleaner - Wet Tool Kit JNDERCARRIAGE Lower Frame Under Cover (Additional) Lower Frame Under Cover (Normal) Triple Grouser Shoe (600 mm, 24") Triple Grouser Shoe (800 mm, 32") Triple Grouser Shoe (900 mm, 36") Double Grouser Shoe (600 mm, 24")	One Pedal Straight Travel System		1
Pattern Change Valve (2 Patterns) Semi-Auto Grease(Pump&Gun) Removal CWT Air Cleaner - Wet Tool Kit JNDERCARRIAGE Lower Frame Under Cover (Additional) Lower Frame Under Cover (Normal) Tack shoes Triple Grouser Shoe (600 mm, 24") Triple Grouser Shoe (800 mm, 32") Triple Grouser Shoe (900 mm, 36") Double Grouser Shoe (600 mm, 24")	-		H
Semi-Auto Grease(Pump&Gun) Removal CWT Air Cleaner - Wet Tool Kit JNDERCARRIAGE Lower Frame Under Cover (Additional) Lower Frame Under Cover (Normal) Tack shoes Triple Grouser Shoe (600 mm, 24") Triple Grouser Shoe (800 mm, 32") Triple Grouser Shoe (900 mm, 36") Double Grouser Shoe (600 mm, 24")	9	_	+
Removal CWT Air Cleaner - Wet Tool Kit JNDERCARRIAGE Lower Frame Under Cover (Additional) Lower Frame Under Cover (Normal) **rack shoes** Triple Grouser Shoe (600 mm, 24") Triple Grouser Shoe (800 mm, 28") Triple Grouser Shoe (800 mm, 32") Triple Grouser Shoe (900 mm, 36") Double Grouser Shoe (600 mm, 24")	-		+
Air Cleaner - Wet Tool Kit JNDERCARRIAGE Lower Frame Under Cover (Additional) Lower Frame Under Cover (Normal) Track shoes Triple Grouser Shoe (600 mm, 24") Triple Grouser Shoe (800 mm, 32") Triple Grouser Shoe (900 mm, 36") Double Grouser Shoe (600 mm, 24")	Removal CWT		\vdash
Tool Kit JNDERCARRIAGE Lower Frame Under Cover (Additional) Lower Frame Under Cover (Normal) Track shoes Triple Grouser Shoe (600 mm, 24") Triple Grouser Shoe (800 mm, 32") Triple Grouser Shoe (900 mm, 36") Double Grouser Shoe (600 mm, 24")	Air Cleaner - Wet		T
Lower Frame Under Cover (Additional) Lower Frame Under Cover (Normal) Frack shoes Triple Grouser Shoe (600 mm, 24") Triple Grouser Shoe (700 mm, 28") Triple Grouser Shoe (800 mm, 32") Triple Grouser Shoe (900 mm, 36") Double Grouser Shoe (600 mm, 24")	Tool Kit		Г
Lower Frame Under Cover (Additional) Lower Frame Under Cover (Normal) Frack shoes Triple Grouser Shoe (600 mm, 24") Triple Grouser Shoe (700 mm, 28") Triple Grouser Shoe (800 mm, 32") Triple Grouser Shoe (900 mm, 36") Double Grouser Shoe (600 mm, 24")	JNDERCARRIAGE		
Lower Frame Under Cover (Normal) Frack shoes Triple Grouser Shoe (600 mm, 24") Triple Grouser Shoe (700 mm, 28") Triple Grouser Shoe (800 mm, 32") Triple Grouser Shoe (900 mm, 36") Double Grouser Shoe (600 mm, 24")	Lower Frame Under Cover (Additional)		ſ
Triple Grouser Shoe (600 mm, 24") Triple Grouser Shoe (700 mm, 28") Triple Grouser Shoe (800 mm, 32") Triple Grouser Shoe (900 mm, 36") Double Grouser Shoe (600 mm, 24")	Lower Frame Under Cover (Normal)	•	t
Triple Grouser Shoe (700 mm, 28") Triple Grouser Shoe (800 mm, 32") Triple Grouser Shoe (900 mm, 36") Double Grouser Shoe (600 mm, 24")	rack shoes		
Triple Grouser Shoe (800 mm, 32") Triple Grouser Shoe (900 mm, 36") Double Grouser Shoe (600 mm, 24")	Triple Grouser Shoe (600 mm, 24")	•	ſ
Triple Grouser Shoe (900 mm, 36") Double Grouser Shoe (600 mm, 24")	Triple Grouser Shoe (700 mm, 28")		
Double Grouser Shoe (600 mm, 24")	Triple Grouser Shoe (800 mm, 32")		L
	Triple Grouser Shoe (900 mm, 36")		L
	Double Grouser Shoe (600 mm, 24") Double Grouser Shoe (700 mm, 28")		L
	Track Rail Guard	•	

^{*} Standard and optional equipment may vary. Contact your Hyundai dealer for more information. The machine may vary according to International standards.

Full Track Rail Guard

^{*} The photos may include attachments and optional equipment that are not available in your area.

* Materials and specifications are subject to change without advance notice.

^{*} All imperial measurements rounded off to the nearest pound or inch.

MEMO